

CalMax Range

for perfect quality fruit and vegetables

- Protects against a wide range of disorders related to calcium deficiency
- Improves firmness in all fruit and vegetables giving increased shelf life
- Enhances resistance to crop diseases
- Optimises yield and quality



the importance of calcium in fruit and vegetables

• Calcium acts as a binding agent that is

and fruits.

system responses.

essential to the structure of stems, roots

Calcium is vital for activating enzymes that

Adequate levels of calcium are essential

transported and displayed for sale.

The application of CalMax products

in fruit and vegetables, which are to be

ensures optimum quality and shelf life.

promote growth and stimulate immune

- Calcium is one of the main constitutes of cell walls in plants. When it is in short supply, the structure of the cells weaken, resulting in various disorders.
- Calcium is instrumental in protecting the plant from toxins and slows down the aging process.
- Deficiency symptoms can occur even when there are adequate levels present in the soil.
- Calcium is not very mobile in the plant and during periods of rapid growth or stress, the supply of this element to low transpiring organs like fruit or young leaves can be impacted.
- Stress periods are often attributable to hot, dry weather, drying winds or high humidity.
- Excessive use of nitrogen or potassium fertilisers can inhibit calcium uptake from the soil.
- There is evidence to show that calcium plays a major role in protecting plants against fungal attack by helping to provide a physical barrier.
- Calcium is essential for cell division and development of the active root and shoot tips. Calcium plays a central role in plant structure both above and below ground

OMEX CalMax Range

- CalMax is a high quality new generation foliar suspension fertilizer containing 22.5% calcium (CaO), 15% nitrogen (N), 3% magnesium (MgO) and a range of EDTA chelated trace elements.
- CalMax Gold is a unique water soluble suspension fertilizer containing calcium together with nitrogen, magnesium and trace elements plus amino acids.
- CalMax Ultra is an inorganic suspension fertilizer containing calcium and a balanced ratio of nitrogen, magnesium and micronutrients, formulated with eba™ additives to significantly improve calcium uptake.

pome fruit

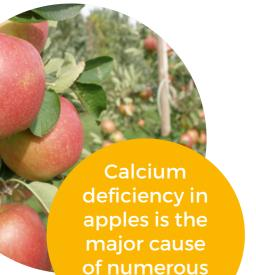
Disorders in pears include:

- Cork Spot
- Superficial Scald

These problems often occur during periods of new growth or in hot, dry periods when the movement of calcium to the fruit is insufficient despite adequate soil supply.

It is important that calcium levels are maintained for maximum output and profit margin achievement.

ximum output and profit margin achievement.				
te Lt/ha	Timing	Comments		
4	Post Blossom/Petal fall	Multiple applications required at 10-14		
6	Early fruitlet stage	day intervals. More frequently when conditions		
8	To harvest	dictate		



problems



Common problems in calcium deficient apples include:

- Watercore
- Lenticel Blotch Pit
- Bitter Pit
- Physiological Breakdown
- Low calcium levels can also lead to breakdown in the store and make fruit unfit for long-term cold storage



strawberries & other berries

A common form of calcium deficiency in strawberries is 'tip burn', which appears as browning and crinkling at the edge of young leaves.

Severe deficiency will cause death of the growing point, stunted roots and brown lesions on leaf stalks.

The application of CalMax products early in the crop cycle will help to alleviate these disorders.


It is well documented that the calcium level in fruit drops as maturity is reached. The application of CalMax products directly to the fruit will compensate for this. Calcium is an important constituent in cell walls and needs to be in sufficient supply to ensure the fruit is firm enough to give optimum storage life.

This is particularly important for fruit which are destined for export markets.

Rate of use: 6.0 litres/hectare

Timing

- 1. 2 applications just after planting
- 2. 3 applications before harvest
- 3. After periods of stress as required



lettuce, endive, brassicas, celery & chicory

- Low calcium status can result in leaf cupping, tip burn, collapse of root tips and stems, and the blackening of young leaves.
- These symptoms can affect 100% of the crop in the case of lettuce which is very susceptible.
- Internal Browning in brussels sprouts and Blackheart in celery and chicory due to localised calcium deficiency, can lead to rejection of the crop by processors.
- Calcium is key to the maintenance of plant firmness which is essential in transport and long shelf life.
- Research with lettuce has indicated that the higher the level of calcium in the leaf, the greater the plants' resistance of *Botrytis cinerea*.

The foliar application of CalMax products will reduce the incidence of disorders related to calcium deficiency and improve storage life. In all cases CalMax products should be applied early in the crop cycle.

Crop	Rate	Comments
Cabbage, Cauliflower	3.5 - 5.0	(. Camplingting starting before bond farmation
Endive, Lettuce	5.5 - 5.0	4-6 applications starting before head formation
Chinese Cabbage	2.5 - 5.0	2-4 applications per season
Brussels Sprouts	4.0 - 8.5	Multiple applications
Celery, Chicory	3.5 - 5.0	Multiple applications

potatoes

Calcium is important in helping to reduce mechanical damage associated with lifting and storing potatoes. It is essential for strengthening cell walls and membranes, activates enzyme systems and stimulates the plants natural resistance to disease.

Calcium deficiency in potatoes can lead to:

- Weakening of cell walls often leading to breakdown in store
- Increased susceptibility to blight and other fungal diseases
- Increased incidence of Internal Rust Spot and Hollow Heart

Independent trials have shown that the calcium level in potatoes treated with CalMax was significantly higher than those treated with calcium chloride or calcium nitrate.

tomatoes, peppers, cucumbers and melons

Low calcium status results in;

- Leaf cupping in seedlings
- Stunting due to reduced tip growth
- Death of root tips
- Blossom end rot.

Blossom end rot is a major cause of loss of marketable produce and can have a direct impact on profitability. It is caused by calcium deficiency in the tissue around the blossom end of the fruit. It occurs normally under conditions of water stress or during periods of rapid growth, when calcium transport to low transpiring fruit organs can be impaired. Calcium deficiency does most damage early in the development stage. The application of CalMax products during fruit expansion significantly reduces the incidence of blossom end rot, provides a balanced nutritional programme for optimal yield and quality and improves firmness and shelf life.

stone fruit

Plums & Cherries

Skin cracking or splitting at fruit maturity can be a major cause of crop loss. High rainfall, rapid growth and low calcium status all contribute to this problem.

The application of CalMax products:

- Prevents cracking by ensuring optimum levels of calcium are made available to the fruit.
- Improves fruit firmness and storage life.
- Helps prevent premature flower abortion

Rate of use: 4.0-6.0 litres / hectare
Timing: Spray from early fruit stage.
Application: 3-4 sprays at 10-14 day intervals

Peaches. Nectarines & Apricots

The application of CalMax products will improve fruit finish and storage life.

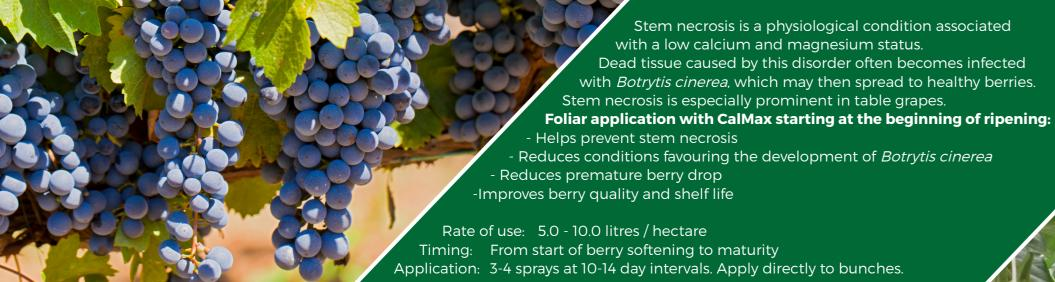
Rate of use: 3.0 litres / hectare

Timing: Spray from early fruit stage
Application: 3-4 sprays at 10-14 day intervals



grapes





other crop uses

This brochure describes only the main uses of the CalMax range of products. CalMax, CalMax Ultra and CalMax Gold can be used on any crop where a lack of calcium needs to be rectified.

Examples of other crops where the CalMax range has been used successfully:

Cotton: Helps to prevent square shedding

Citrus: Improves skin finish and prevents premature fruit abortion

Walnuts, Pistachios and Almonds: Decreases dropping of

immature nuts

Kiwi Fruit: Reduces blossom end rot **Avocados:** Pulp Spot reduction

Onions & Garlic: Reduces young leaf die back Peas, French Beans, Runner Beans & Soya Beans: Prevents tissue collapse and improves firmness

Ornamentals: Reduction of marginal bract necrosis in Poinsettias

Cutting establishment in African Violets.
Reduction of node splitting in Carnations.

General Recommendation:

A rate of 3.5 litres per hectare applied in a water volume of 200-1500 litres per hectare will generally be sufficient for most crops not described in detail in this guide.

Application guidelines:

For optimum uptake of nutrients into the plant the following guidelines should be followed:

- In early morning or evening when humidity is relatively high
- To actively growing crops

AVOID

- Application in hot, dry conditions
- Application to crops under stress from drought or frost damage

spray mixture preparation:

- Quarter fill the spray tank with clean water.
- Add the required amount of CalMax /CalMax Ultra /CalMax Gold this will dissolve completely with agitation.
- Half fill the spray tank
- Add any pesticide going into the mixture, preferably pre-mixed or dissolved with a small quantity of water.
- Fill the spray tank under agitation.

compatibility:

The CalMax range of products is compatible with most, but not all pesticides, growth regulators and micronutrients with regard to both physical mixing in the tank and biological effect on the crop.

OMEX cannot accept liability for any loss or damage as not all agrochemicals have been tested and because the efficacy of any mix will depend on, among other factors, the agrochemical concerned, crop conditions, growth stage, weather and water volume used.

shelf life:

The CalMax Range of products is a very stable formulation and if stored in cool dry conditions in original, unopened containers, has a shelf life of a minimum of 2 years from date of manufacture.

storage:

The CalMax range of products should be stored in a covered frost-free store with an optimum temperature range between 5-40°C.

precautions:

The CalMax range of products are non-hazardous and non-flammable foliar fertilizers. Gloves and face shield should be worn when handling the concentrate.



For specific information contact

OMEX Agrifluids directly, or their distributor

CalMax Range

for perfect quality fruit and vegetables

OMEX

CalMax

Specific Gravity

Nitrogen	N	Wt/Wt*	Wt/Vol
3		.0.0070	.0.0070
Calcium	CaO	15.00%	22.50%
Magnesium	MgO	2.00%	3.00%
Manganese	Mn	0.10%	0.15%
Iron (EDTA)	Fe	0.050%	0.075%
Boron	В	0.050%	0.075%
Copper (EDTA)	Cu	0.040%	0.060%
Zinc (EDTA)	Zn	0.020%	0.030%
Molybdenum	Мо	0.001%	0.0015%
pH (10% solutio		5.5-6.5	



CalMax Gold

		Wt/Wt*	Wt/Vol	
Nitrogen	Ν	10.00%	16.00%	
Calcium	CaO	15.00%	24.00%	
Magnesium	MgO	2.00%	3.20%	
Manganese	Mn	0.10%	0.16%	
Iron (EDTA)	Fe	0.10%	0.16%	
Boron	В	0.050%	0.080%	
Copper (EDTA)	Cu	0.050%	0.080%	
Zinc (EDTA)	Zn	0.050%	0.080%	
Molybdenum	Мо	0.001%	0.0016%	
Amino Acids		5.50%	9.00%	
pH (10% solutio		4.0-5.0		
Specific Gravity	1.60-1.64 @ 18°C			



CalMax Ultra

		Wt/Wt*	Wt/Vol
Nitrogen	Ν	9.80%	14.60%
Calcium	CaO	14.60%	21.80%
Magnesium	MgO	1.95%	2.90%
Manganese	Mn	0.098%	0.15%
Iron (EDTA)	Fe	0.049%	0.073%
Boron	В	0.049%	0.073%
Copper (EDTA)	Cu	0.039%	0.058%
Zinc (EDTA)	Zn	0.019%	0.029%
Molybdenum	Мо	0.001%	0.0015%
pH (10% solution)			6.0-7.0
Specific Gravity		1.47-1.51 @ 18°C	



OMEX Agrifluids Ltd

Saddlebow Road, King's Lynn, Norfolk PE34 3JA UK

Tel: +44 (0) 1553 817500 Fax: +44 (0) 1553 817501

Email: agrifluids@omex.com

Web: www.omex.com

